


Elva Porsche #70P/030

Elva Porsche assembly - Rye plant, Sussex, England 1964



Elva Porsche History

- 1962 Ernie Ericson, a Chicago SCCA racer, first combined an Elva sportsracer with a Porsche 4 cam Carrera engine and gearbox
- Ericson's racing success prompted Porsche AG and Elva Cars Ltd. to properly engineer the Elva Porsche to compete in the 1963 USRRC Championship series
- Porsche Import Cars of Chicago sponsored the official Elva Porsche race team named Scuderia Tin Can Racing under the direction of Oliver Schmidt and Carl Haas.
- Late in the 1963 season, a prototype Elva Porsche won overall the Road America 500 at Elkhart Lake
- 17 cars were then commissioned for the 1964/65 USRRC season
- 12 cars are known to exist today

Elva Porsche #70P/030

- First production car built Feb 6, 1964
- Fiberglass body over a tubular chassis
- Weight 970 lbs
- 190 hp, 1688cc, 4 cam type 547/5A
 Carrera engine
- 5 speed type 718 Porsche gearbox
- Independent four wheel suspension with Girling Gran Prix disc brakes

Elva Porsche #70P/030

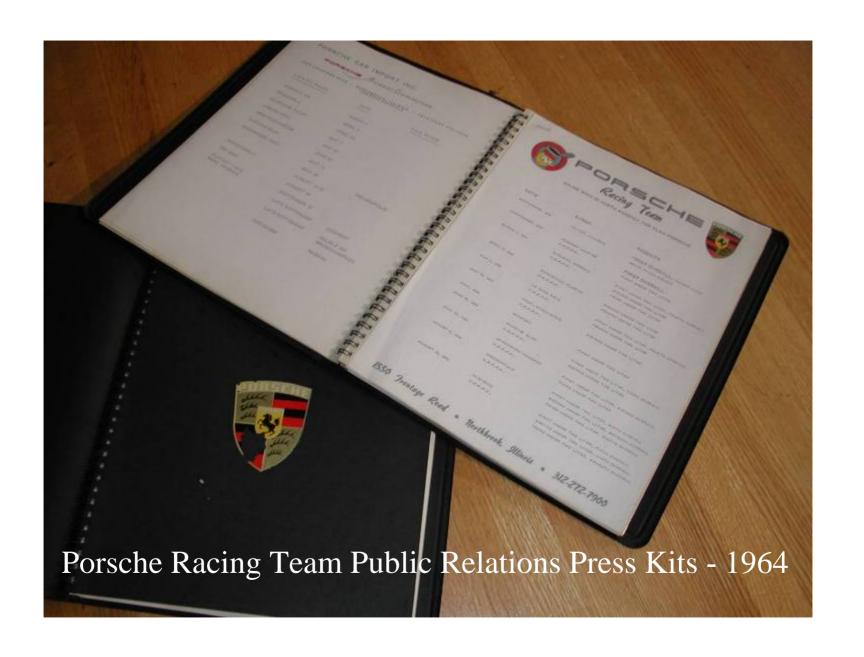
- First team car of Scuderia Tin Can Racing for the 1964 USRRC season
- First race USRRC Augusta, GA March 1964
 driven by Hap Sharp, finished 9th overall
- Raced extensively in the USRRC series in 1964 and 1965
- In 1978 Don Orosco sold the car to Ted Gildred who restored it for the 1982 Monterey Historics featuring Porsche cars
- Other previous owners: Reinhold Joest, Tom Congleton, and Chuck Stoddard

Elva Porsche #70P/030

- Recent Achievements:
 - Participated in Rennsport Reunion II at Daytona
 2004
 - Participated in 50th PCA Parade Concours d'Elegance in June 2005
 - Winner Thoroughbred Racer Class
 - Winner Performance Group
 - Winner Competition Division
 - Winner Overall People's Choice

ELVA MK 7 PRODUCTION RECORD MG-1965

0.4 - 0		4		ELIGILIE	and the latest terms	GEAPSECX	GEARBOX	WHEEL	BEMARKS & MODIFICATIONS	TRAUSPORT	DESTILATION
		DATE COMPLETE	WIND	TYPE	I'D' NO'	TYPE+C/P	1.D. NO.	50E	•		
1	70/024	8-17-63	MED	1600 FORD	13630713	HEWMKIX	29/B NANO		TEMPLY SPRING-L/WHEEL ZT9-6 MOD BEAR BAR	AIB	HASS
2	701026		MHITE	1150 CLIMAX	EX-KORKS	HEM WKIZ	35/B (MIC)		TEPRYSPEING-LIWHEEL ZT9-4 MOD REAR BAR		
3	70/025	8-22-63	YELLOW	RSK POPEARE		POPISCHE		546"	EX-MORKS-96NTBY AIR PAN AM WAYBILL 0269301322	AIR	HASS
4	70/027	10-15-63	BRG	FORD	3630911	HEM WKIZ	-31/8 may	5116			
5	70/028	_	ALLGREEL	FORD	12621211	HEMMKIV	29/8 max		EX-WORKS		
6	70/029		RED	05CA	1140	HEMMKIZ	3518 ppec				
1B	707/024	8-63	YELLOW	PORSCHE	90406	PORSCHE-5		5'46"	PROTOTYPE-PARTS SENT TO MODE TO STEP SPEC IN PEB	AIP	HASS
7	708/030	2-6-64		POPECHE	90411	POPSCHE	718105	6971	SEATS ASPARE WHEEL OFF	AIP	
8	709/031	2-6-64	GREEN	POPISCHE	90412	POPSCHE	.718106	647"	SEATS & SPARE WHEEL OFF	AIR	
9	7081032	2-12-64	YELLOW	POPHSKHE	90410	POPISCHE	718102	647"	EX TEST CAR-REBUILT & MORTO STO, - SPARE WHEEL OPP	AIP	
10	70/034	2-12-64	YELLOW	1150 CUMAX		HEM WKIZ		5196	EX SHOW CAPS -SPARE WHEEL OFF	AIP	
H	708/033	2-19-64	乡ILVEわ	PORSCHE	90413	18PSCHE	718104	647	STD SPECS TROJAN SEATS - SPARE WHEELOFF	AIP	
12	708/035	2-26-64	RED	POPISATE	90414	PORSCHE	718103	647	STD. SPECS - TROJAN SEATS	AIB	
15	701036	2-26-64	PED	1600 FOP10	13631020	MKIV	110 K	64 711	TO 1964 SPECS. WIDE SEATS	AIR	
14	70/097	3-4-64	PRIMER)	100CLIMAX	11985	WKIX	208	5160	IN PRIMER	AIR	
15	708/038	3-4-64	SILVER	NONE	NONE	HONE	MONE	6471	LESS ENGINE & TRANSMISSION & ALL POPSCHE PARTS	AIP	PORSCHE
16	708/039	3-25-64	HLVEB	POPSCHE	90416	POPISCHE	718108	647	STANDARD SPEC.	AIR	MEMYORK
17	709/040	3-25-64	SILVER	PORSCHE	90415	POSSCHE	718107	697	510. 5PEL.	AIR	HASS
18	70/041	4-3-64	YELLOW	1600 FOPD	19631201	HEW WKIZ	200	647	STD. SPEC.		
19	70/042	4-3-64	WHITE	1600 FORD	19640211	HEW WKIX	2.28	447	STR SPEC.		
20	701043	4-21-64	PED	B.M.W.2UR		HEM WKY		647"	STR. SPEC. LOCKHEED BRAKES		
2.1	70P/044L	-	クルリピラ	HONE	NOUE	NONE	NONE	647	BUILT L.H. PRIVE-DRIVE SHAPTS & REG. SUPPLIED		areger,
22	70P/045	4-17-64	WHITE/BUILE	POPAGHE	P90417	OUP POPHUE		647"	NO STAPPLEA-REGULATOR-MOR CABLES	AIB	HASS
25	70/046	5-10-64	YELLOW	B,M.W.	709	MKA	. 35	647	MONG 3-4-5-6-7-8-9-10-11-15-14, 7 BIM , PEEXPORTED OHASS, LOCKEED	AIR	HASS
24	709/047	5.22.64	YELLON	FOR5CHE	90418	POPHICIE	710100	637	NO CARRY		
25	708/048	5-22-64	PIED	POPSCHE	90419	PORSCHE	718110	647	NO CARBO	AIR	NEWYOR
26	70/049	6-1-64	WHITE	B.M.W.	702	MKX	15	647	COMPLETE SMALL PULLY-GIFILING		
27	708/050	6-11-64	SILVER	PORSCHE	P50319	PORSCUE	716111	647	WITH CAPIES	AIB	HA66
28	70/051	6-11-64	GREEN	B.M.W.	707	MKV		6"47"	PLYWHEEL BOUT MOD-SMALL PULLY-GIRLLING		
20	70/052	6-26-66	PIED .	B.M.W.	8311	MKZ	13	647	FLYWHEEL BOLT MOD-SMALL PLLY CHASSIS PRILLED FOR HIGHER R&GIRANS	COMPONENT	WIL
90	70/053	7-17-64	SILVER	B.M.M	400	MKV		647	FLYWHEELEOUT MODERNALPULLY CRESTS PRILED FOR HEHER RAGIRLICES	KOMPCHAK	P
31	208/054	7-7-64	SILVER	PORSCHE	HONE	NONE	HOME	617	PORFICHE BOX SUPPLIED-STD. SPECS	AIP-Softer	
32	70/055	8-7-64	PLUE	B.M.N.	7792	MKV	27	647	MORS 5-4-5-6-7-8-9-10-11-15-416H ADLL GIRLILLO	AIR	MEW YOF
33	70/056	8-12-64	L. BLUE	B.M.W.	6809	MKV		687	MODS. 5-4-56-7-8-7-10-11-13- HIGH FOLL GIBLILES	AIR.	HASS
34	708/057		YELLOW	POPPECHE	HOUSE	NONE	NONE .	61671	MOD 11 \$12 NO TACHKARLE-THERMOSTAT-REGULATOR-GIRLLES	AIP	HA69
35	70/058	9-29-64	WHITE	B.M.W.	8456	MK V	18	647"	I BGAL FLIEL TANK, I 9GAL MODS 2-1311/CLUSIVE-LOCKHEED	AIR	HA55
360	70/059	9-24-04	POLY, AED	KOO BMW.		ELVA 4-5		637	1100 LILIKS EAPLY TYPE SHIPTS ITALIK SMALL BATTERY-MORS THE GRUNG		TUO
37	701060	10-6-64	WHITE	BMN	8/302	MKV		647"	LOCKHEED-STD. SPECS. MODS. 2-13 INCLUSIVE	AIB	HA46
38	701061	10-14-64	RED	100CLIMAX	113077	VW 4-5		5.46	LOCKLIEGO-67D GRELS. GOLD @ SPECIAL PRICE-MOD PLAN SECTION	AIB	HA55
50	70/062	10-14-64		B.M.W.	5512	ИК. У		617	LOCKHEED-EX-WORKS ELIGILE GONETHBOUGH LEW GEARBOX SPEARWAY THE	AIR	HA55
10	70/063	11-12-64	-	B.M.W.	8478	MK'Z'		6370	GIBLING-STR SPECS.		MB.F
41	70/064	12-4-64	1.00	B.M.W.	6613	MKX	- mare	647	GIRLING - STO. SPECS.		LANGEK
42	701064	2-18-65	PURPLE	B.M.W.	4000	MKV		W17'	GIRLIUG- STR. SPECS		MB. 51
48	701066	4-7-65	RED	100 PORD	4000	4 SPEED		5116	LOCKHEED MADE UP FROM STOCK PARTS		AGNART
49	701067	5-3-65	BPAG	HONE	HONE	NONE	HONE	627	GIRLING BOAT FROM SOUTHWIPTON	-	PR.60
	708/068		RED	PORSCHE	20423	POPSCHE	718115	637	TO 1964 SPECS.	AIR	HASS
45		7-66-60	1160	1.011-Julie	10400	LLOL/ voile	718113	6'37"	TO 1964 SPEUS.	AIR	HA55



Ollie Schmidt, 1964
Porsche Car Import, Inc.
Public Relations photo

Elva Porsche #70P/030, 1st production car built Feb 6, 1964










PR photo 1964

#70P/030 May 2005



PR Photo 1964

#70P/030 May 2005









Scuderia Tin Can Racing Team Car #75, May 2005



Scuderia Tin Can Race Team 1964







Engine ID # P 904080



Gearbox ID #718-116





